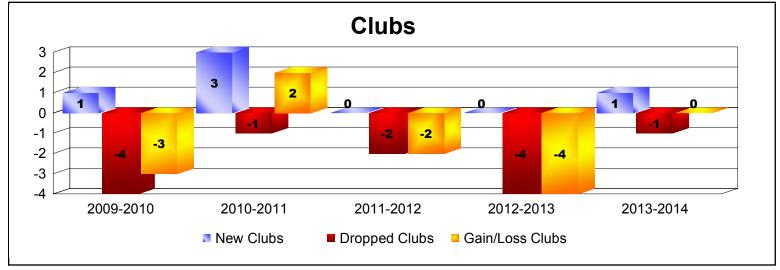
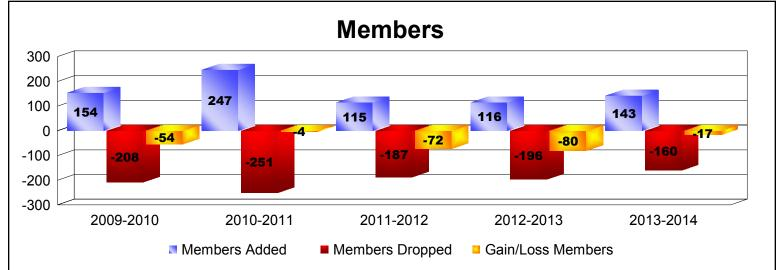
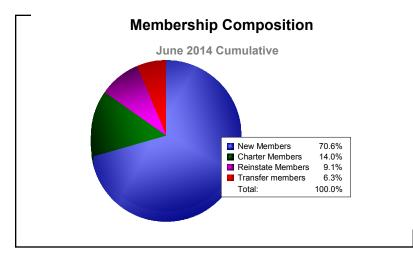
District 3 O

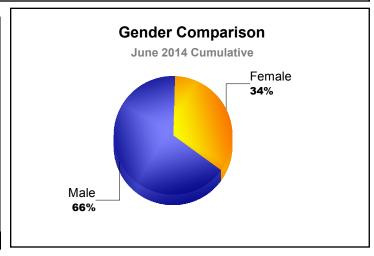
As of June 2014 Cumulative

Year	New Clubs	Dropped Clubs	Gain/ Loss Clubs	New Members	Charter Members	Reinstate Members	Transfer Members	Total Member Added	Total Members Dropped	Gain/ Loss Members
2009-2010	1	-4	-3	93	32	19	10	154	-208	-54
2010-2011	3	-1	2	122	92	16	17	247	-251	-4
2011-2012	0	-2	-2	107	0	3	5	115	-187	-72
2012-2013	0	-4	-4	88	1	19	8	116	-196	-80
2013-2014	1	-1	0	101	20	13	9	143	-160	-17
Average	1	-2	-1	102	29	14	10	155	-200	-45









MBR0065 Page 1 of 1 9/2/2014 12:31:53PM